How to login to your work adobe account

1106 March 7, 2022 Account 1964

Open Adobe Creative Cloud Desktop

Click on the File menu

Click on Preferences

If you see "Upgrade" you are using a Personal adobe account, and not school/work account

CLOUD STORAGE 0% 1.2 MB of 2 GB used **Upgrade**

Click on the account pie icon in the upper right, and pick the "Sign out" option

Adobe CC will bring up the Sign in screen

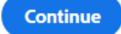
Enter "lawrence.k12.ma.us" or "students.lawrence.k12.ma.us"

Adobe

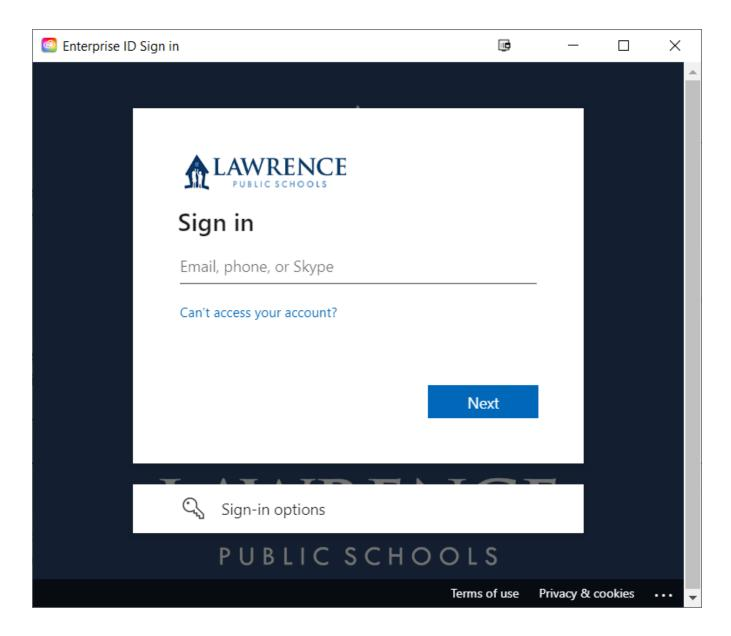
Sign in

New user? Create an account

Email address lawrence.k12.ma.us




At the Enterprise ID Sign in, enter your email address



Click on the File menu

Click on Preferences

the Upgrade option should no longer show up



Online URL: <u>https://kb.lawrence.k12.ma.us/article.php?id=1106</u>